

INSTALLATION GUIDE FOR PCELW8525MBK and PCELW8525C



SAFETY INFORMATION

Released Date: 2024-08-30

Wattage

20W

20W

120Vac, 60Hz

Ratings

Model No.

PCELW8525MBK

PCELW8525C

Please read and understand this entire manual before attempting to assemble, install or operate the product.

WARNING

- RISK OF ELECTRIC SHOCK Before beginning installation, turn off electricity at the circuit breaker box or the main fuse box.
- For your safety, read instructions completely before beginning installation. If in doubt about electrical installation, consult a licensed electrician.
- TOOLS REQUIRED

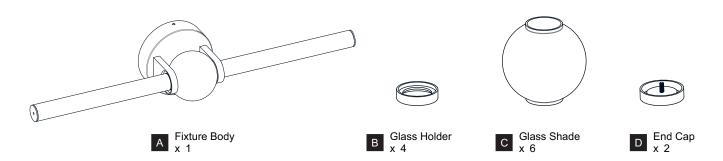


CARE AND MAINTENANCE

Wipe clean using soft, dry cloth or static duster. Always avoid using harsh chemicals and abrasives to clean fixture as they may damage

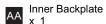
If you need further assistance call Quoizel Customer Care at 1-800-645-3184 (9:00am - 5:00pm EST), or visit us on-line at www.quoizel.com.

PACKAGE CONTENTS

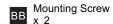


MOUNTING HARDWARE

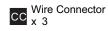






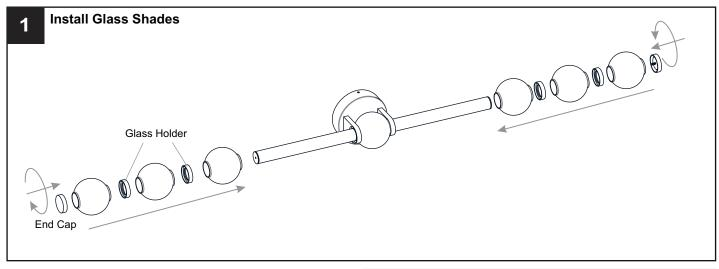


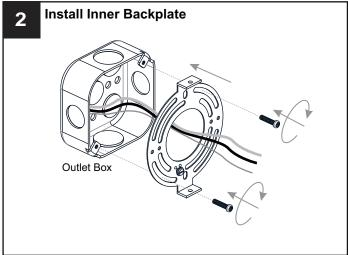


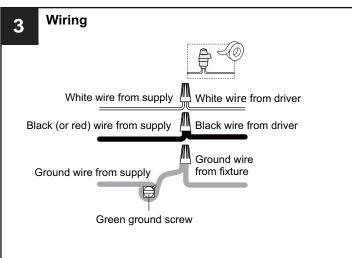


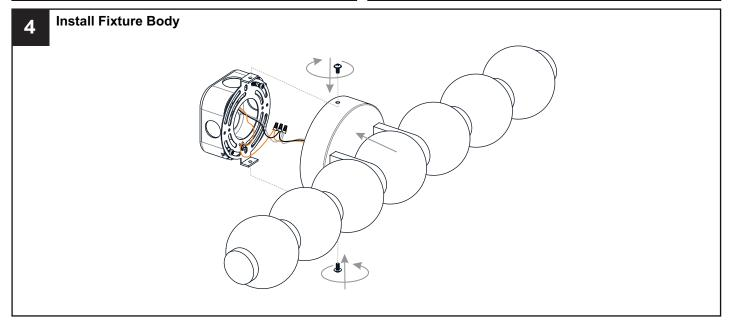


Outlet Box Screw x 2









Your installation is now complete! Restore electricity and save this sheet for future reference.