

INSTALLATION GUIDE FOR PCELW8532MBK and PCELW8532C



SAFETY INFORMATION

Released Date: 2024-08-30

Please read and understand this entire manual before attempting to assemble, install or operate the product.

WARNING

- RISK OF ELECTRIC SHOCK Before beginning installation, turn off electricity at the circuit breaker box or the main fuse box.
- For your safety, read instructions completely before beginning installation. If in doubt about electrical installation, consult a licensed electrician.
- TOOLS REQUIRED



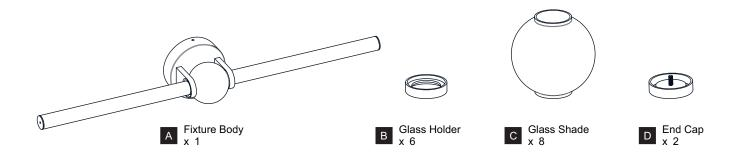
	∞ 👄	

CARE AND MAINTENANCE

Wipe clean using soft, dry cloth or static duster. Always avoid using harsh chemicals and abrasives to clean fixture as they may damage

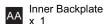
If you need further assistance call Quoizel Customer Care at 1-800-645-3184 (9:00am - 5:00pm EST), or visit us on-line at www.quoizel.com.

PACKAGE CONTENTS

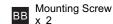


MOUNTING HARDWARE

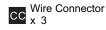






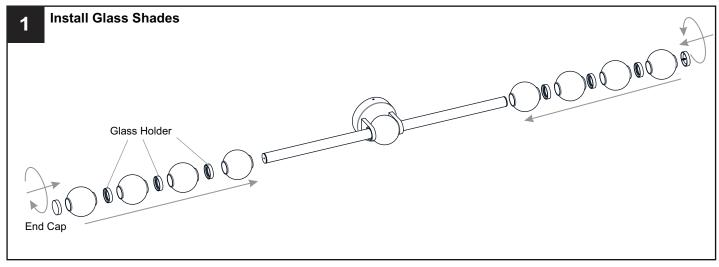


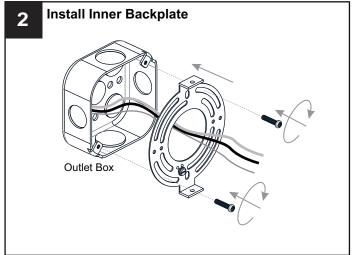


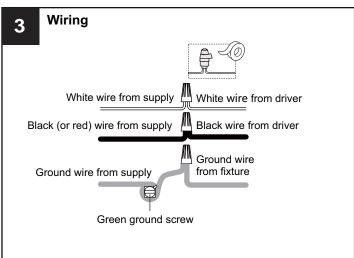


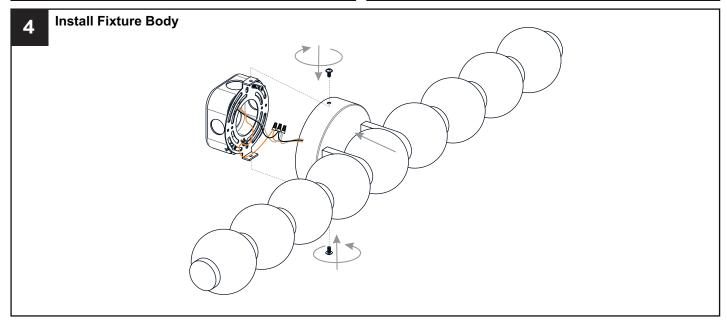


Outlet Box Screw x 2









Your installation is now complete! Restore electricity and save this sheet for future reference.