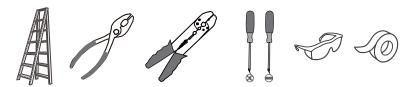
### INSTALLATION GUIDE FOR QFL6787BRG, QFL6787MBK and QFL6787BN

## A SAFETY INFORMATION

Please read and understand this entire manual before attempting to assemble, install or operate the product.

- WARNING
- RISK OF ELECTRIC SHOCK Before beginning installation, turn off electricity at the circuit breaker box or the main fuse box.
- CAUTION
- For your safety, read instructions completely before beginning installation.
- If in doubt about electrical installation, consult a licensed electrician.
- TOOLS REQUIRED



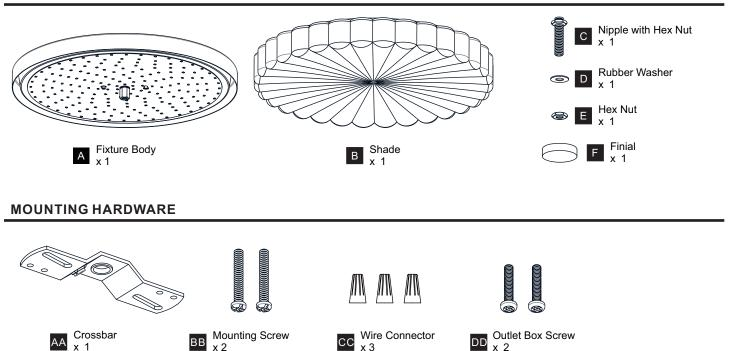
# 120-277Vac, 60Hz Model No. Wattage QFL6787BRG 25W QFL6787MBK 25W QFL6787BN 25W

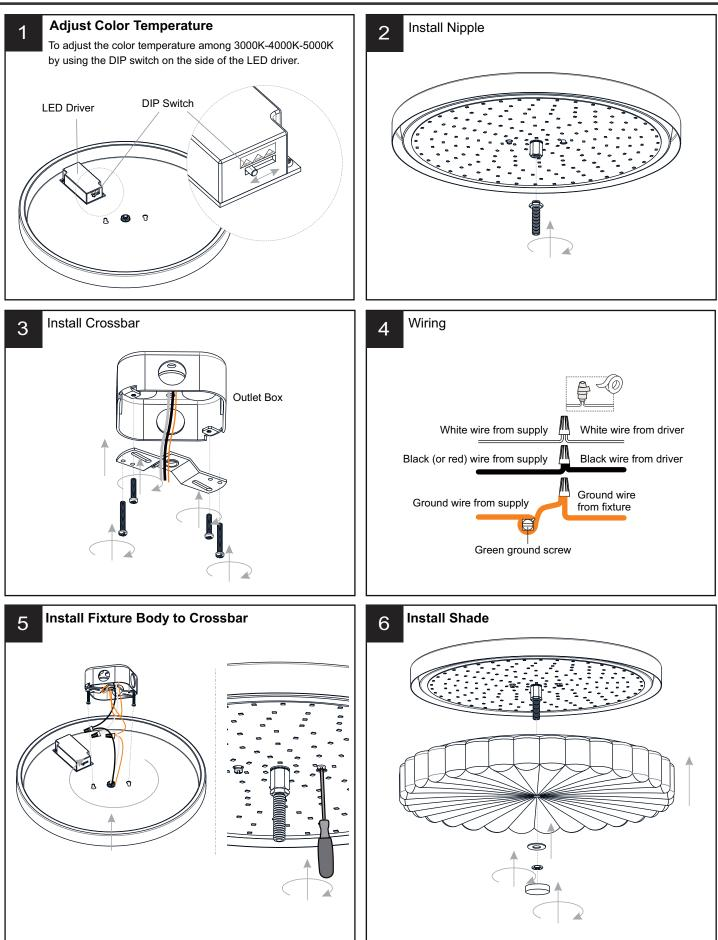
Released Date: 2024-08-19

### **CARE AND MAINTENANCE**

- Wipe clean using soft, dry cloth or static duster. Always avoid using harsh chemicals and abrasives to clean fixture as they may damage the finish.
- If you need further assistance call Quoizel Customer Care at 1-800-645-3184 (9:00am 5:00pm EST), or visit us on-line at www.quoizel.com.

### **PACKAGE CONTENTS**





Your installation is now complete! Restore electricity and save this sheet for future reference.