INSTALLATION GUIDE FOR QSF6784BRG, QSF6784MBK and QSF6784BN

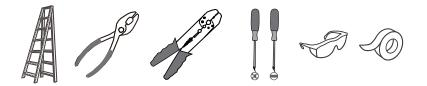
SAFETY INFORMATION

Please read and understand this entire manual before attempting to assemble, install or operate the product. WARNING

RISK OF ELECTRIC SHOCK - Before beginning installation, turn off electricity at the circuit breaker box or the main fuse box.

- CAUTION
- For your safety, read instructions completely before beginning installation.
- If in doubt about electrical installation, consult a licensed electrician.

TOOLS REQUIRED



120~277Vac, 60Hz Model No. Wattage QSF6784BRG 25W Rating QSF6784MBK 25W QSF6784BN 25W

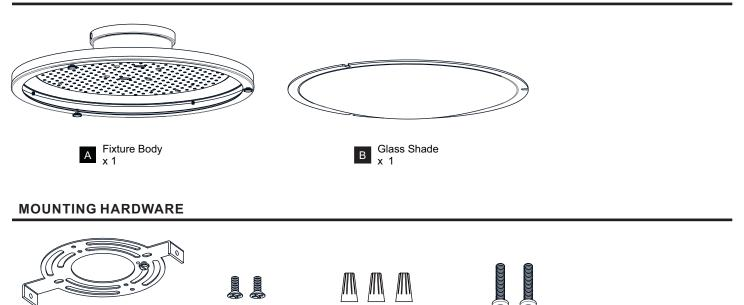
Released Date: 2024-08-16

CARE AND MAINTENANCE

Wipe clean using soft, dry cloth or static duster. Always avoid using harsh chemicals and abrasives to clean fixture as they may damage the finish.

If you need further assistance call Quoizel Customer Care at 1-800-645-3184 (9:00am - 5:00pm EST), or visit us on-line at www.quoizel.com.

PACKAGE CONTENTS



Crossbar x 1

AA

Mounting Screw x 2

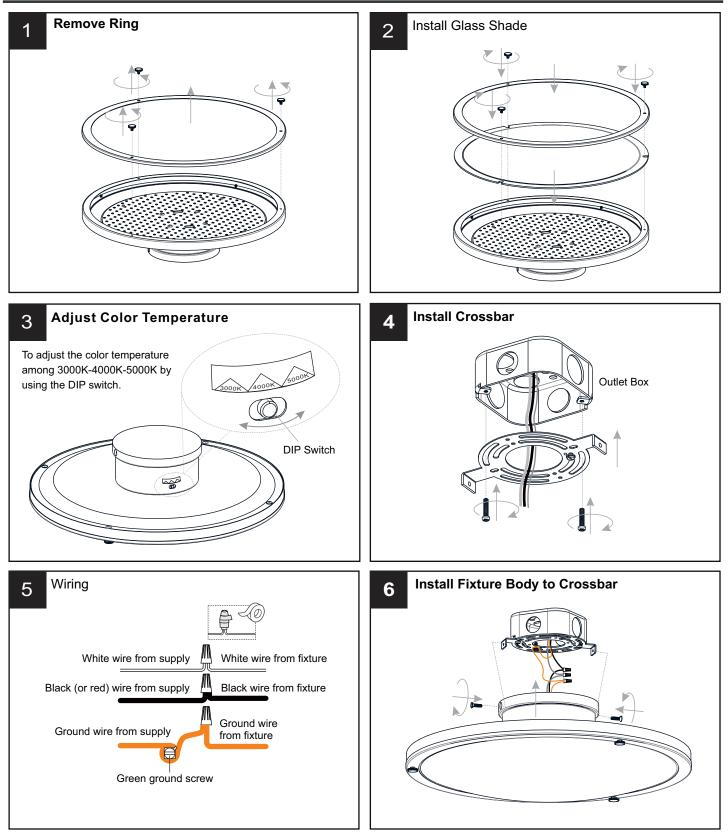
ΒB

CC х3

Wire Connector

Outlet Box Screw DD x 2

INSTALLATION



Your installation is now complete! Restore electricity and save this sheet for future reference.